



SMALL GIANT

To come up with a really good product demands plenty of knowledge and fresh, innovative ideas.

Yet most important of all is to listen to our customers needs and requirements. So that we can see what can be improved and identify things that are not working optimally.

Only then can we create something new – and that actually makes a big difference for you, the customer.

NEW DESIGN, NEW FEATURES

The Swedish inventor Svante Bahrton developed the revolutionary AOFD (Air Operated Floating Diaphragm) pump that ALBIN PUMP today has the world patent on. The AOFD pump has many advantages that meet customers demands. The result of our efforts is a compact and flexible pump with attractive features.

COMPLETELY DIFFERENT AND A LOT BETTER


The ALBIN pump is designed for a large capacity and long service life. Compared to traditional AODD pumps, it offers 70% lower pulsation, 30-50 % lower air consumption, noise reduction and 3–5 times longer operation time between service intervals. The compact outer measurements and capability to install the pump upside down, sideways or vertically means flexibility during installation and set up. What's more, it is designed so that all vital parts are easily accessible without having to remove the pump from the pipe system, greatly minimizing downtime. All these improvements result in lower operational costs, reduced cost for spare parts and improved overall economy.

SMART DESIGN

The ALBIN Pump is designed to meet your demands on high efficiency – and low costs for energy and maintenance.

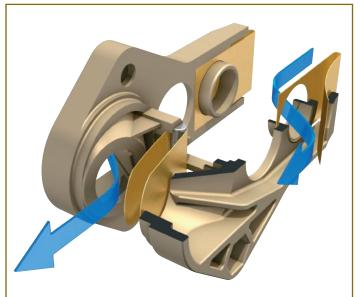
The unique pump design gives low pulsations and therefore low vibrations and sound levels. The loads in the system are reduced, increasing the number of potential application areas. Thanks to a direct central flow, we have managed to minimize energy losses and air consumption. This, combined with its compact measurements and quiet, feathered flap valves, makes the pump particularly well suited for original equipment manufacturers (OEMs). Not least of all since it can be installed in any preferred position.

Yet the ALBIN pump is also a good choice for anyone who today has conventional AODD pumps. Loud, noisy and highly service demanding pumps can now be replaced with quiet and efficient ALBIN pumps – in virtually any application.



AIR VALVES / AIR MOTOR

The patented air valve at the heart of the drive system ensures very high operational reliability. The system including valve and air motor is self-cleaning, withstands oily, dry, humid or dirty compressed air and is insensitive to ice build-up. The technique enables rapid change and optimal control of the pump diaphragm, reducing pulsation.



FLAP VALVE


An important innovation in the ALBIN pump is the feathered flap valves. They function regardless of how the pump is positioned – upside-down, sideways or vertically – ensuring maximal flexibility during installation. In addition, the valves are quiet and self-closing. This enables a longer service life and eliminates the problems with jammed ball valves.

ALBIN PUMP AIR OPERATED DOUBLE DIAPHRAGM PUMP

- 70% lower pulsation
- Lower energy consumption
- Quiet and vibration free
- **Longer service intervals**
- Easier to install
- Longer service life *
- Simpler maintenance *
- Can run dry without damage *
- Requires less space *

^{*} compared to traditional diaphragm pumps.



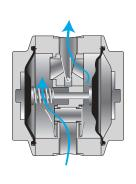


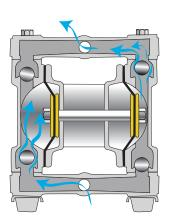
CENTRALFLOWTHROUGHFLEXIBLE DIAPHRAGM SUSPENSION

One of the secrets behind the pump's smooth operation is the patented FDS technology (Flexible Diaphragm Suspension). The diaphragms are not fixed at the shaft but can move independently of each other and work with soft, overlapping movements. This minimizes pulsations, increases time between services and enables a central flow.

ALBIN AD DESIGN

CONVENTIONAL DESIGN





IMPROVED FUNCTION AND FLEXIBLE DESIGN

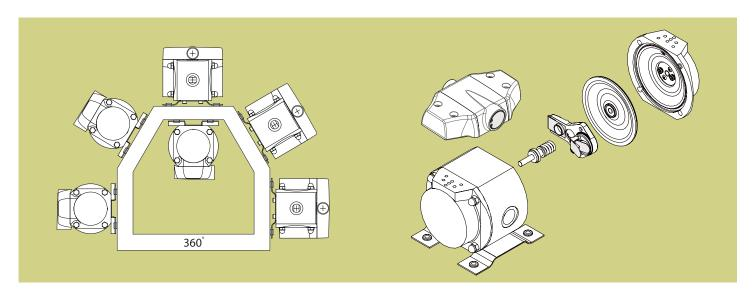
Instead of interrupting the flow of the fluid with many directional changes, it is pumped directly through the center of the pump. Current losses are reduced and the flow is more even and efficient. This also enables a more compact and flexible pump design.

UNCOMPLICATED WORLD LEADER

Advancedtechnologycanactuallybeuncomplicated.

Our pumps feature smart solutions that make them better in a range of applications. The design means that maintenance and service can be performed quickly and cost-effectively since all parts are easily accessible - even when the pump is still connected in the pipe system. Take a look at the diaphragms, for example. They are easy to get at and therefore easily

replaced. In-and outtake valves, valve cage and shaft can be released by simply removing two screws. The airmotor has internal mechanical connections to the pump unit and can be taken out and serviced without having to disassemble the fluid carrying parts of the pump. Even the heart of the air motor, the FPV (Frictionless Pivoting Valve) is easy to get at.



APPLICATION AREAS

Construction & General industry

Emptying of tanks, shaft and sample taking for analysis, diesel, paint

Aviation

Emptying/filling fuel, glycol, water

Paints & oils

Solvents, paint, preservatives, glue, varnish, stains, latex, acetone, turpentine, resin

Chemicals

Acids, alkalis, suspensions, stabilizers, solvents, glue **Cosmetics**

Lotions, shampoo, liquid soap, soap emulsions, perfume, deodorants

Pharmaceuticals

Syrup, alcohol, glycerin, sweeteners

Manufacturing

Oil, coolants, degreasing wash, emulsions, waste oil **Water purification**

Polymers, chemicals, sample taking for analysis

Paper

Printing ink, solvents, glue, resins, dispersion, latex

Petrochemical

Tank cleaning, oil spill, petroleum, petrol

Finishing/surface treatment

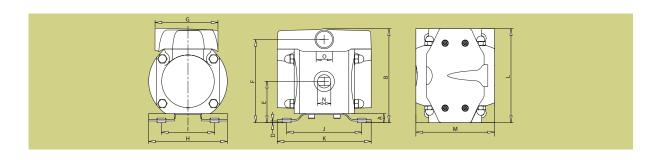
Galvanized wash, acids, lye, varnish

Marine

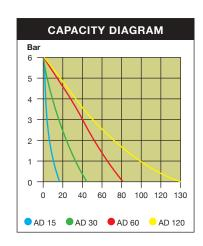
Waste water/bilge pumping

TECHNICALS CHARACTERISTICS AD

DIMENSIONS															
TYPE	Α	В	D	Е	F	G	Н	1	J	K	L	M	N	0	Weight kg PP / AL
AD 15	14	145	2.5	64.5	130	97,6	141	101	118	147	147	123	1/4"	3/8"	2.5 / 3.7
AD 30	14	145	2.5	64.5	130	97,6	141	101	118	147	147	123	3/8"	3/8"	2.5 / 3.7
AD 60	14	164	2.5	74	149	97,6	141	101	118	147	147	141	3/4"	3/8"	3.6 / 4.9
AD 120	14	210	2.5	97	195	97,6	184	134	148.5	178	170	184	1.1/4"	3/8"	6.9 / 9.8
AD 400	See separate brochure / datasheet														



TECHNICAL DATA									
ТҮРЕ	AD 15	AD 30	AD 60	AD 120					
Max Flow (I/min)	20	35	70	130					
Max Pump pressure (bar)	7	7	7	7					
Max Air pressure (bar)	7	7	7	7					
MATERIAL									
Pump house	Polypropylene, Aluminium, Stainless Steel								
Diaphragms	PTFE (Standard), NBR, EPDM and other materials by request								



At ALBIN PUMP, we are committed to improving the production processes and competitiveness of our customers by enabling more effective operation and reduced maintenance costs.

All of our pumps are manufactured in France.

Visit our website and learn more today.



ALBIN PUMP SAS

Z.I. du Meyrol 6, Avenue du Meyrol F-26200 MONTELIMAR FRANCE Tel +33 (0) 4 75 90 92 92 / Fax +33 (0) 4 75 90 92 40 courrier@albinpump.fr www.albinpump.com

For more information about our worldwide locations, approvals, certifications, and local representatives, please visit www.albinpump.com.

ALBIN PUMP reserves the right to incorporate our latest design and material changes without notice or obligation.

Design features, materials of construction and dimensional data, as described in this bulletin, are provided for your information only and should not be relied upon unless confirmed in writing.

Certified drawings are available upon request. © 2008 ALBIN PUMP